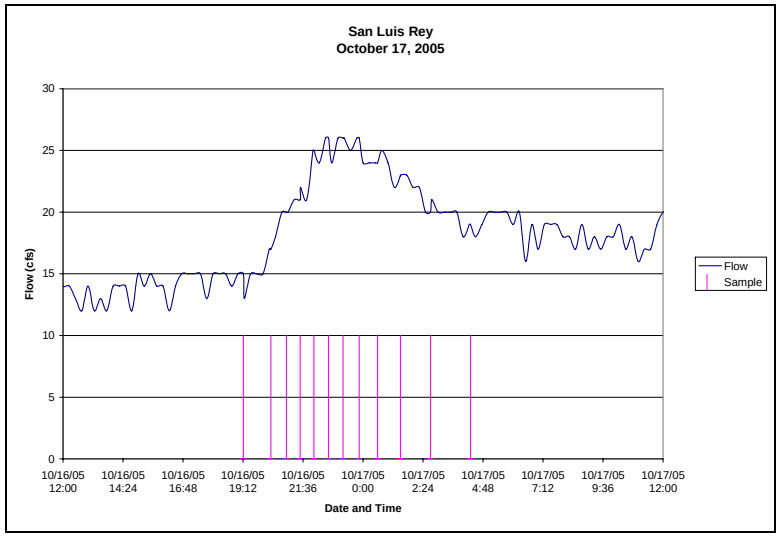
San Luis Rey
October 17, 2005
Flow (cfs)
30
25
20
15
10
5
0
10/16/05 12:00
10/16/05 14:24
10/16/05 16:48
10/16/05 19:12
10/16/05 21:36
10/17/05 0:00
10/17/05 2:24
10/17/05 4:48
10/17/05 7:12
10/17/05 9:36
10/17/05 12:00
Date and Time
Flow
Sample

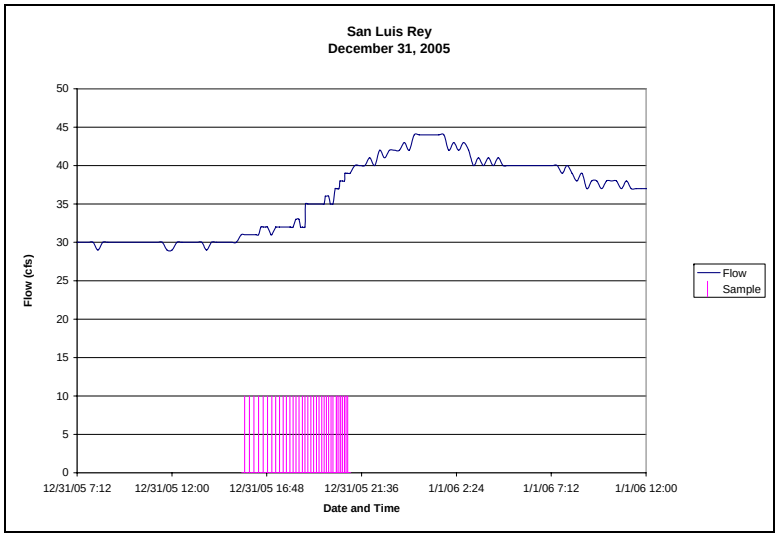
San Luis Rey
December 31, 2005
Flow (cfs)
50
45
40
35
30
25
20
15
10
5
0
12/31/05 7:12
12/31/05 12:00
12/31/05 16:48
12/31/05 21:36
1/1/06 2:24
1/1/06 7:12
1/1/06 12:00
Date and Time
Flow
Sample

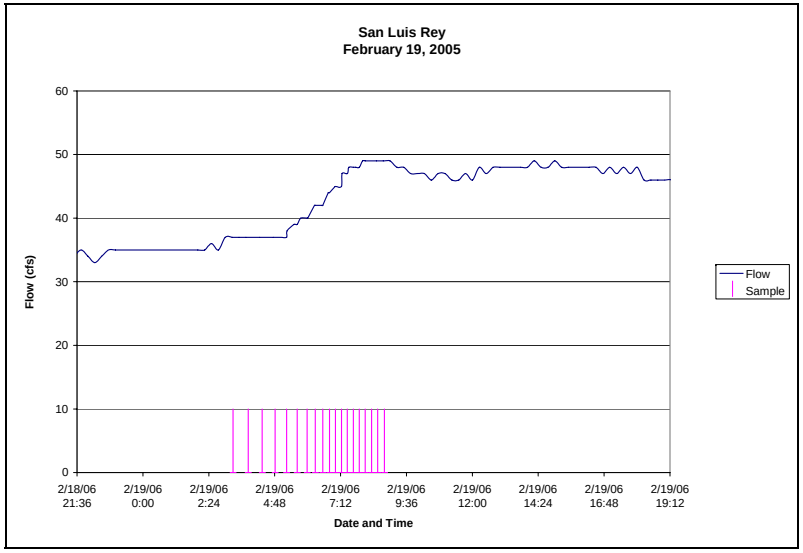
San Luis Rey
February 19, 2005
Flow (cfs)
60
50
40
30
20
10
0
2/18/06 21:36
2/19/06 0:00
2/19/06 2:24
2/19/06 4:48
2/19/06 7:12
2/19/06 9:36
2/19/06 12:00
2/19/06 14:24
2/19/06 16:48
2/19/06 19:12
Date and Time
Flow
Sample

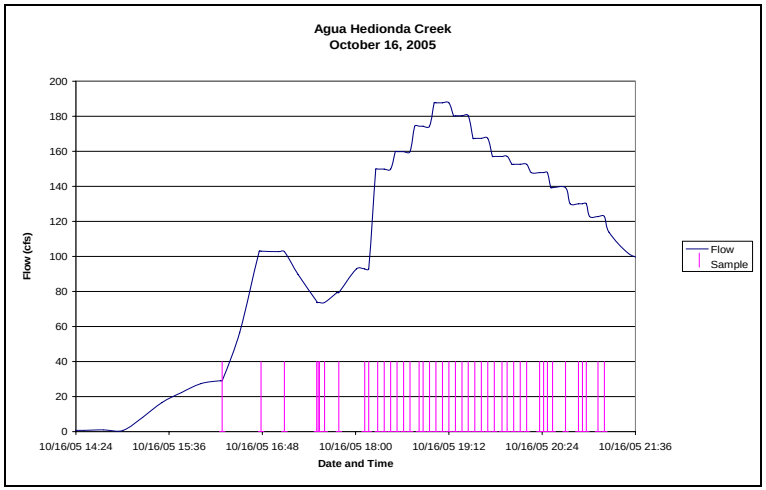
Agua Hedionda Creek
October 16, 2005
Flow (cfs)
200
180
160
140
120
100
80
60
40
20
0
10/16/05 14:24
10/16/05 15:36
10/16/05 16:48
10/16/05 18:00
10/16/05 19:12
10/16/05 20:24
10/16/05 21:36
Date and Time
Flow
Sample

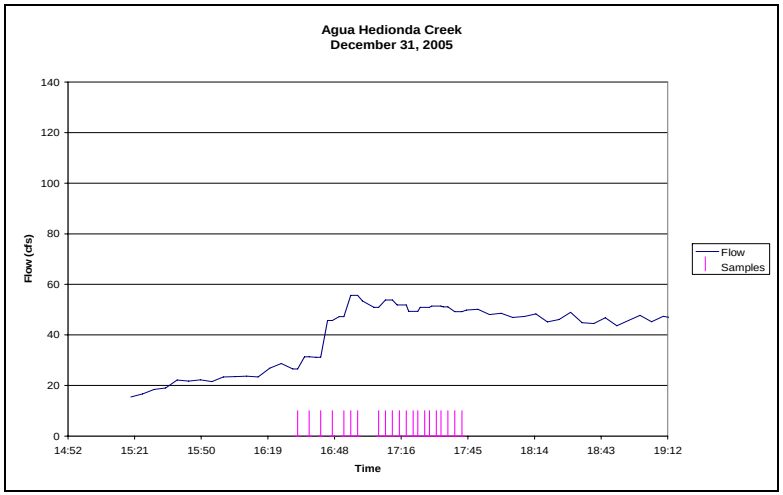
Agua Hedionda Creek
December 31, 2005
Flow (cfs)
140
120
100
80
60
40
20
0
14:52
15:21
15:50
16:19
16:48
17:16
17:45
18:14
18:43
19:12
Time
Flow
Samples

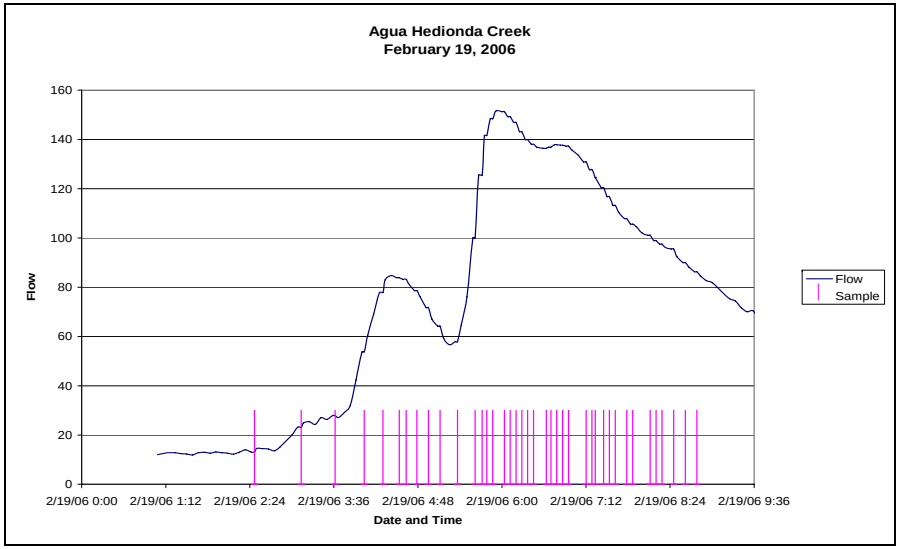
Agua Hedionda Creek
February 19, 2006
Flow
160
140
120
100
80
60
40
20
0
2/19/06 0:00
2/19/06 1:12
2/19/06 2:24
2/19/06 3:36
2/19/06 4:48
2/19/06 6:00
2/19/06 7:12
2/19/06 8:24
2/19/06 9:36
Date and Time
Flow
Sample

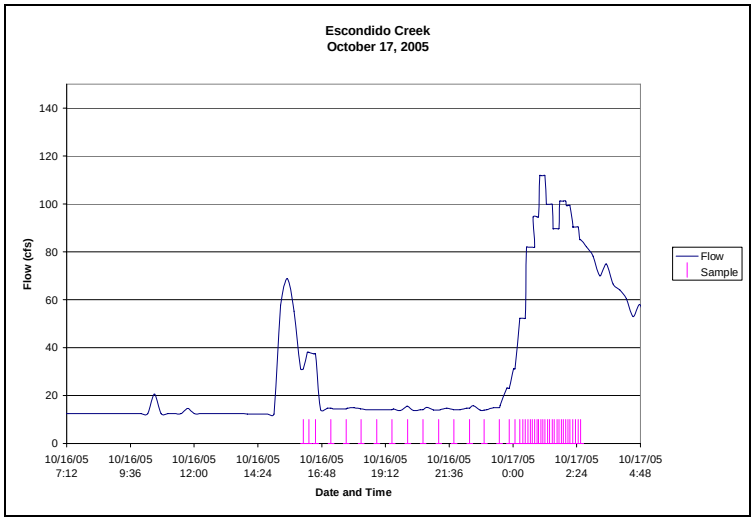
Escondido Creek
October 17, 2005
Flow (cfs)
0
20
40
60
80
100
120
140
10/16/05 7:12
10/16/05 9:36
10/16/05 12:00
10/16/05 14:24
10/16/05 16:48
10/16/05 19:12
10/16/05 21:36
10/17/05 0:00
10/17/05 2:24
10/17/05 4:48
Date and Time
Flow
Sample

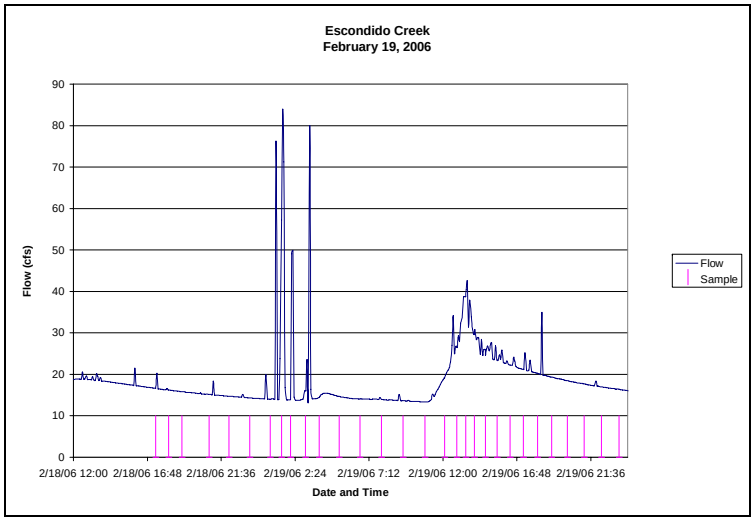
Escondido Creek
February 19, 2006
Flow (cfs)
0
10
20
30
40
50
60
70
80
90
2/18/06 12:00
2/18/06 16:48
2/18/06 21:36
2/19/06 2:24
2/19/06 7:12
2/19/06 12:00
2/19/06 16:48
2/19/06 21:36
Date and Time
Flow
Sample

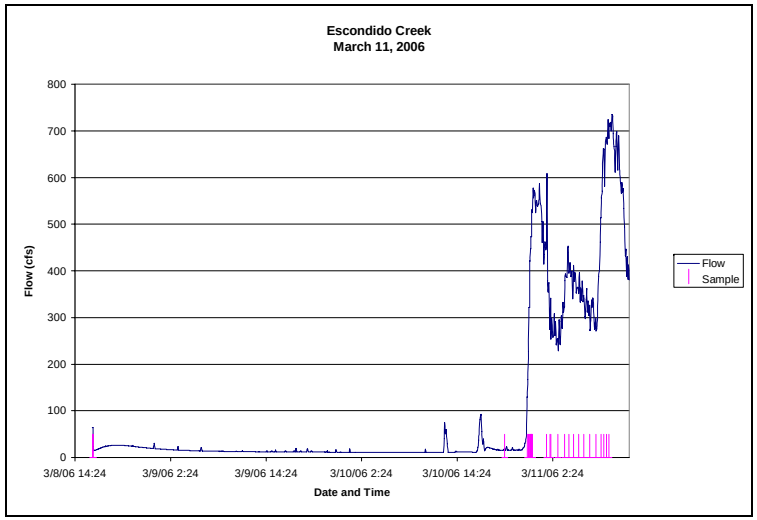
Escondido Creek
March 11, 2006
Flow (cfs)
0
100
200
300
400
500
600
700
800
3/8/06 14:24
3/9/06 2:24
3/9/06 14:24
3/10/06 2:24
3/10/06 14:24
3/11/06 2:24
Date and Time
Flow
Sample

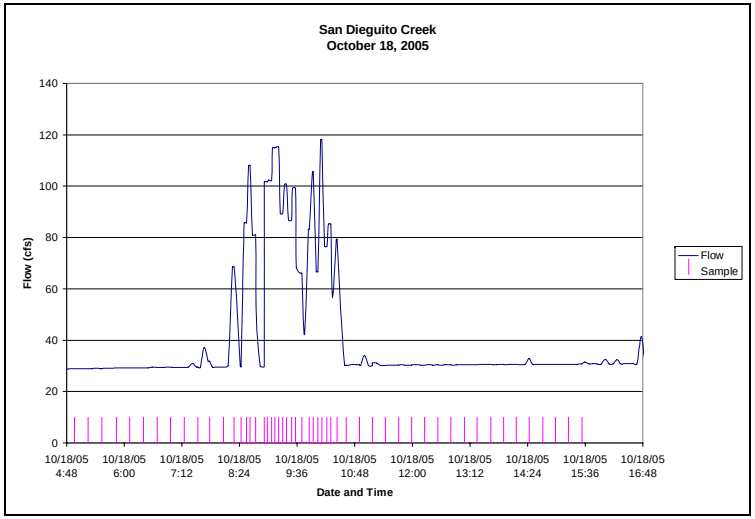
San Dieguito Creek
October 18, 2005
Flow (cfs)
140
120
100
80
60
40
20
0
10/18/05 4:48
10/18/05 6:00
10/18/05 7:12
10/18/05 8:24
10/18/05 9:36
10/18/05 10:48
10/18/05 12:00
10/18/05 13:12
10/18/05 14:24
10/18/05 15:36
10/18/05 16:48
Date and Time
Flow
Sample

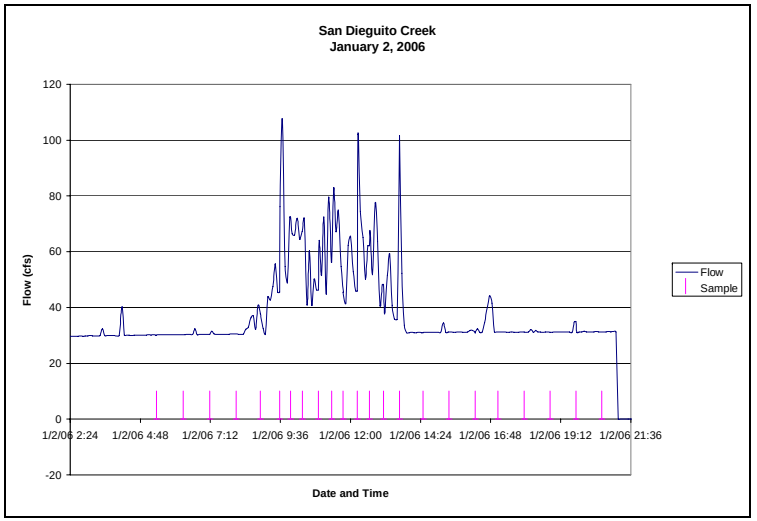
San Dieguito Creek
January 2, 2006
Flow (cfs)
120
100
80
60
40
20
0
-20
1/2/06 2:24
1/2/06 4:48
1/2/06 7:12
1/2/06 9:36
1/2/06 12:00
1/2/06 14:24
1/2/06 16:48
1/2/06 19:12
1/2/06 21:36
Date and Time
Flow
Sample

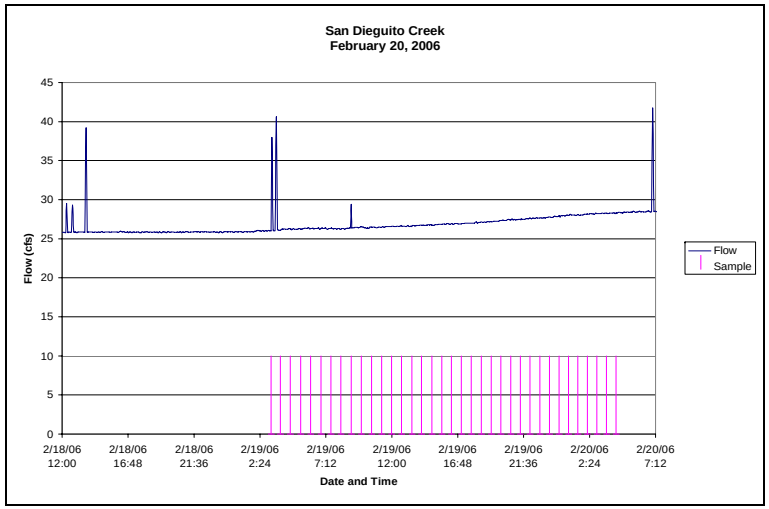
San Dieguito Creek
February 20, 2006
Flow (cfs)
45
40
35
30
25
20
15
10
5
0
2/18/06 12:00
2/18/06 16:48
2/18/06 21:36
2/19/06 2:24
2/19/06 7:12
2/19/06 12:00
2/19/06 16:48
2/19/06 21:36
2/20/06 2:24
2/20/06 7:12
Date and Time
Flow
Sample

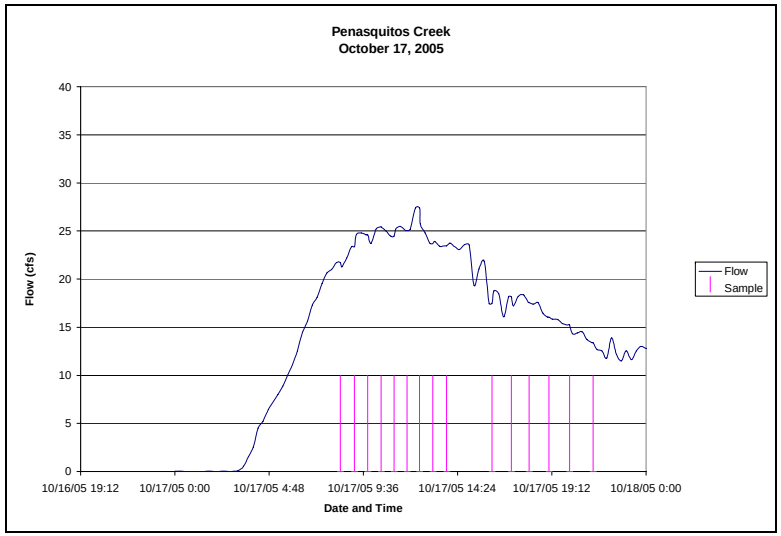
Penasquitos Creek
October 17, 2005
Flow (cfs)
40
35
30
25
20
15
10
5
0
10/16/05 19:12
10/17/05 0:00
10/17/05 4:48
10/17/05 9:36
10/17/05 14:24
10/17/05 19:12
10/18/05 0:00
Date and Time
Flow
Sample

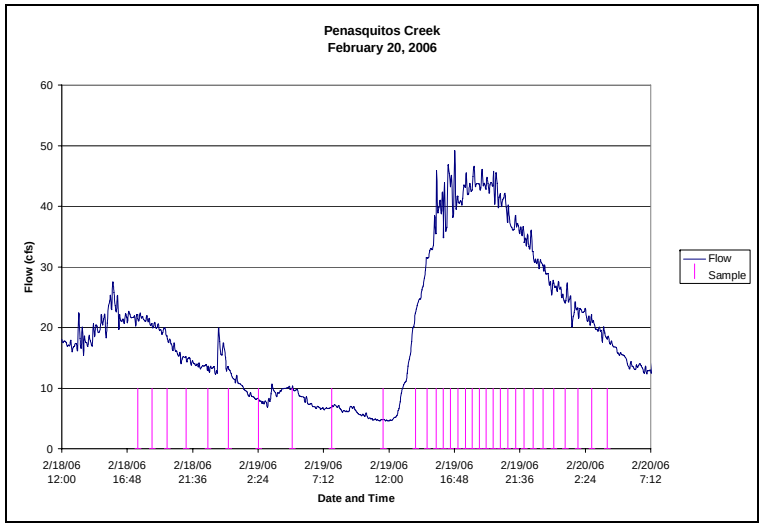
Penasquitos Creek
February 20, 2006
Flow (cfs)
60
50
40
30
20
10
0
2/18/06 12:00
2/18/06 16:48
2/18/06 21:36
2/19/06 2:24
2/19/06 7:12
2/19/06 12:00
2/19/06 16:48
2/19/06 21:36
2/20/06 2:24
2/20/06 7:12
Date and Time
Flow
Sample

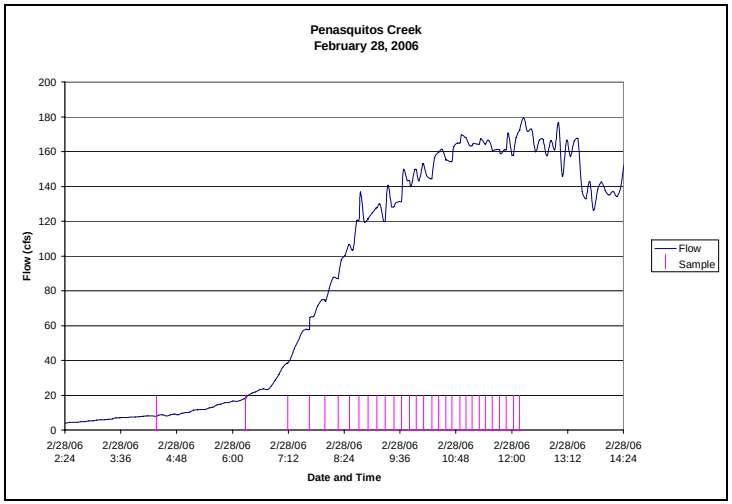
Penasquitos Creek
February 28, 2006
Flow (cfs)
200
180
160
140
120
100
80
60
40
20
0
2/28/06 2:24
2/28/06 3:36
2/28/06 4:48
2/28/06 6:00
2/28/06 7:12
2/28/06 8:24
2/28/06 9:36
2/28/06 10:48
2/28/06 12:00
2/28/06 13:12
2/28/06 14:24
Date and Time
Flow
Sample

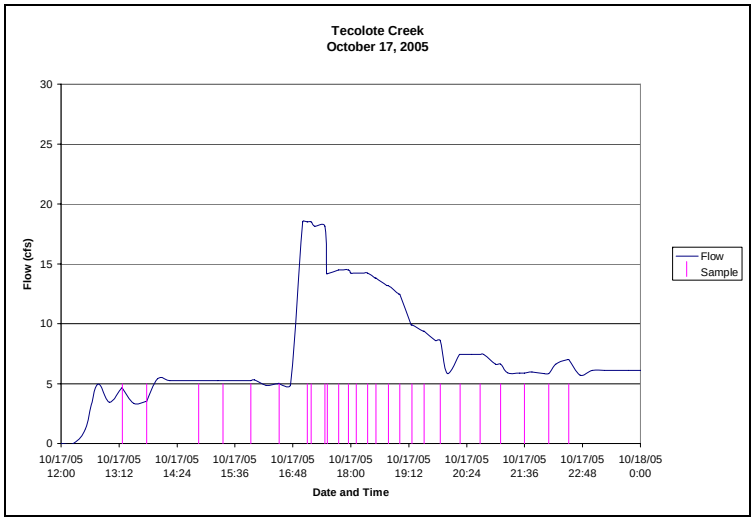
Tecolote Creek
October 17, 2005
Flow (cfs)
30
25
20
15
10
5
0
10/17/05 12:00
10/17/05 13:12
10/17/05 14:24
10/17/05 15:36
10/17/05 16:48
10/17/05 18:00
10/17/05 19:12
10/17/05 20:24
10/17/05 21:36
10/17/05 22:48
10/18/05 0:00
Date and Time
Flow
Sample

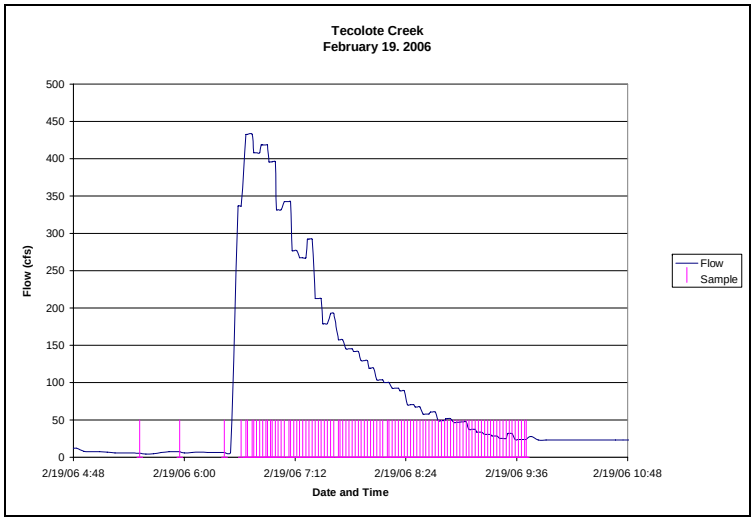
Tecolote Creek
February 19. 2006
Flow (cfs)
500
450
400
350
300
250
200
150
100
50
0
2/19/06 4:48
2/19/06 6:00
2/19/06 7:12
2/19/06 8:24
2/19/06 9:36
2/19/06 10:48
Date and Time
Flow
Sample

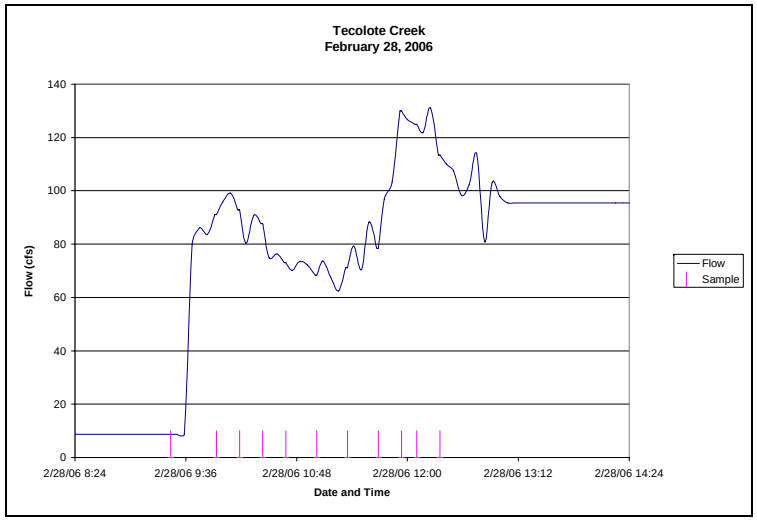
Tecolote Creek
February 28, 2006
Flow (cfs)
140
120
100
80
60
40
20
0
2/28/06 8:24
2/28/06 9:36
2/28/06 10:48
2/28/06 12:00
2/28/06 13:12
2/28/06 14:24
Date and Time
Flow
Sample

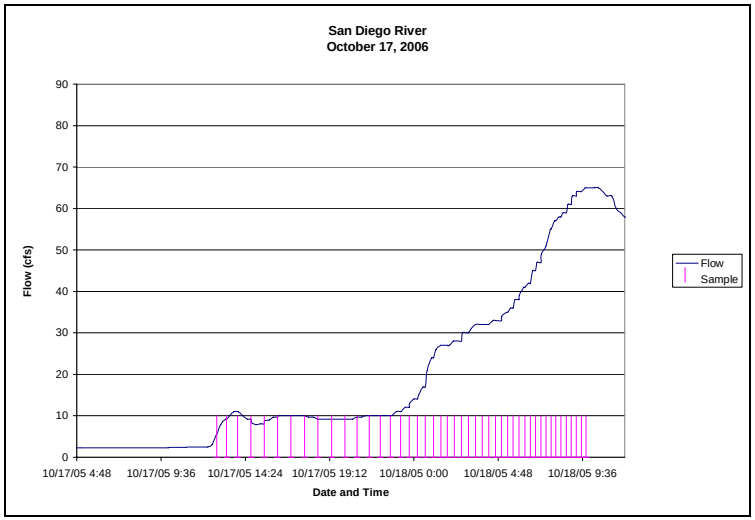
San Diego River
October 17, 2006
Flow (cfs)
90
80
70
60
50
40
30
20
10
0
10/17/05 4:48
10/17/05 9:36
10/17/05 14:24
10/17/05 19:12
10/18/05 0:00
10/18/05 4:48
10/18/05 9:36
Date and Time
Flow
Sample

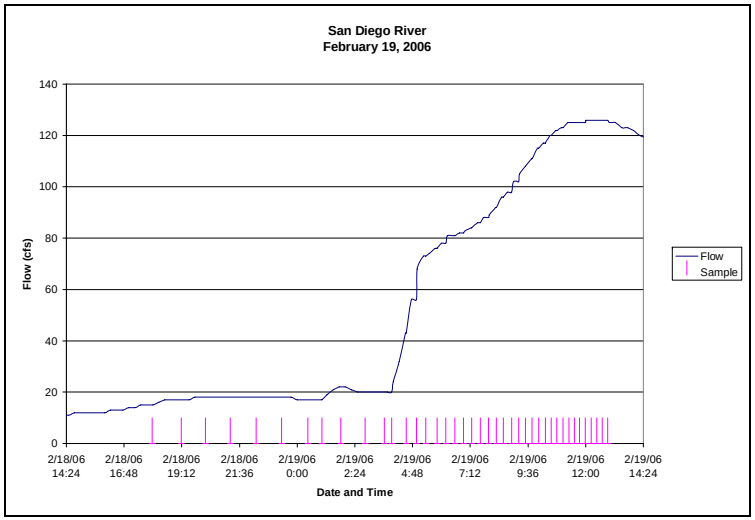
San Diego River
February 19, 2006
Flow (cfs)
140
120
100
80
60
40
20
0
2/18/06 14:24
2/18/06 16:48
2/18/06 19:12
2/18/06 21:36
2/19/06 0:00
2/19/06 2:24
2/19/06 4:48
2/19/06 7:12
2/19/06 9:36
2/19/06 12:00
2/19/06 14:24
Date and Time
Flow
Sample

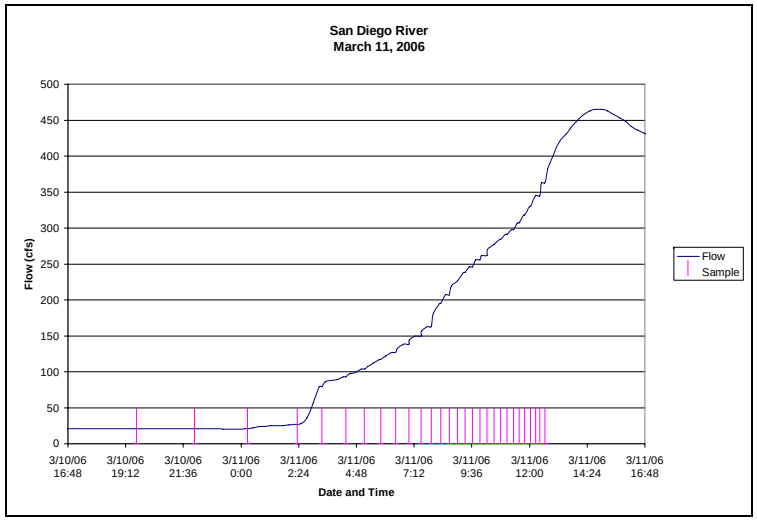
San Diego River
March 11, 2006
Flow (cfs)
500
450
400
350
300
250
200
150
100
50
0
3/10/06 16:48
3/10/06 19:12
3/10/06 21:36
3/11/06 0:00
3/11/06 2:24
3/11/06 4:48
3/11/06 7:12
3/11/06 9:36
3/11/06 12:00
3/11/06 14:24
3/11/06 16:48
Date and Time
Flow
Sample

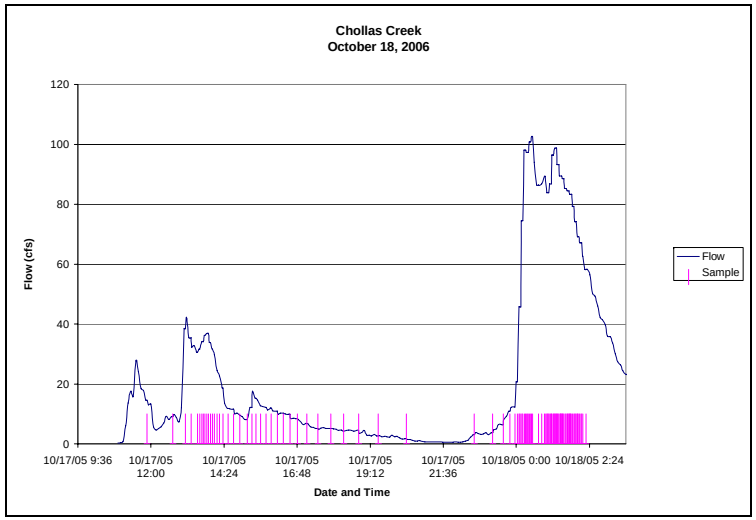
Chollas Creek
October 18, 2006
Flow (cfs)
120
100
80
60
40
20
0
10/17/05 9:36
10/17/05 12:00
10/17/05 14:24
10/17/05 16:48
10/17/05 19:12
10/17/05 21:36
10/18/05 0:00
10/18/05 2:24
Date and Time
Flow
Sample

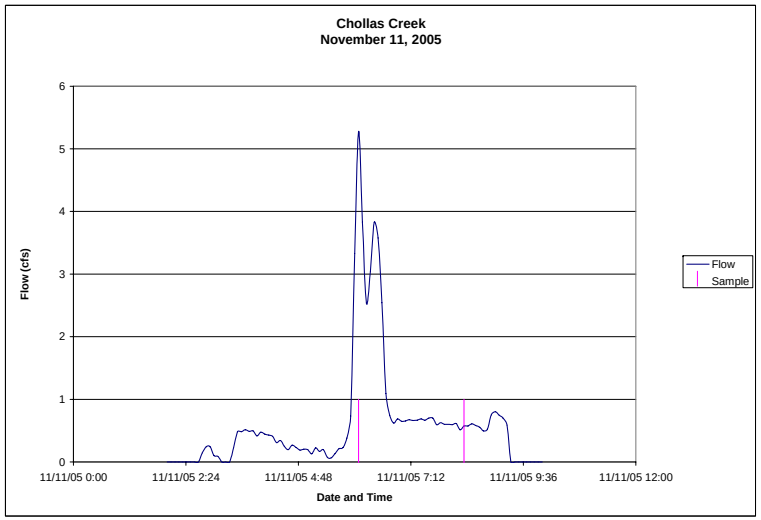
Chollas Creek
November 11, 2005
Flow (cfs)
6
5
4
3
2
1
0
11/11/05 0:00
11/11/05 2:24
11/11/05 4:48
11/11/05 7:12
11/11/05 9:36
11/11/05 12:00
Date and Time
Flow
Sample

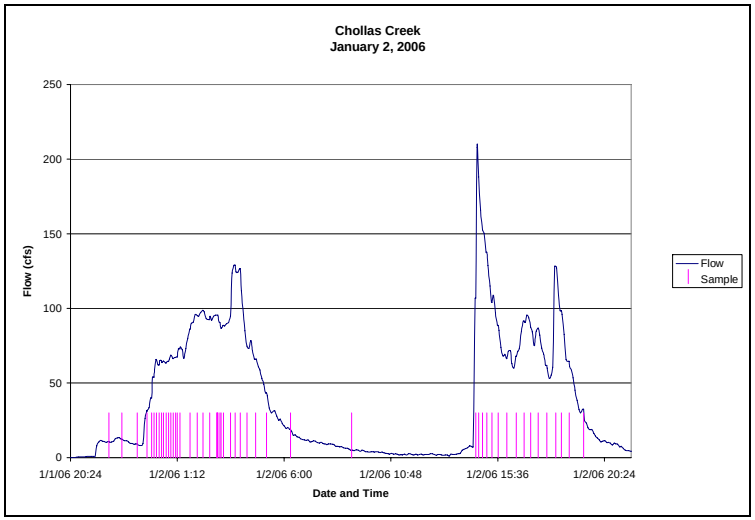
Chollas Creek
January 2, 2006
Flow (cfs)
250
200
150
100
50
0
1/1/06 20:24
1/2/06 1:12
1/2/06 6:00
1/2/06 10:48
1/2/06 15:36
1/2/06 20:24
Date and Time
Flow
Sample

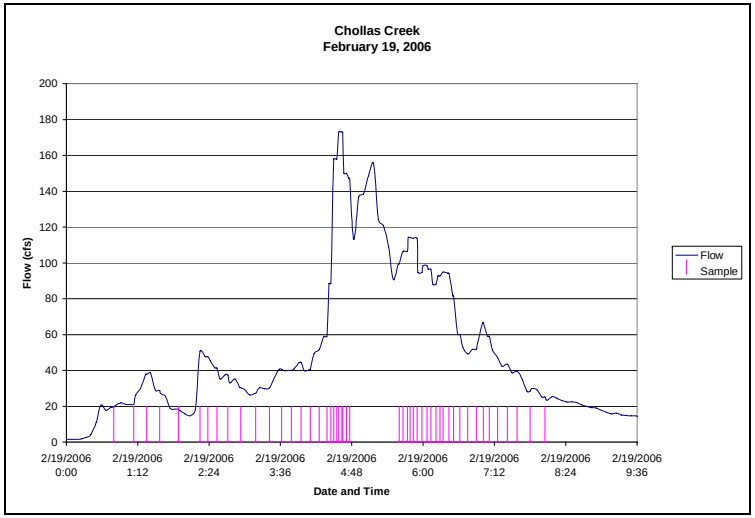
Chollas Creek
February 19, 2006
Flow (cfs)
200
180
160
140
120
100
80
60
40
20
0
2/19/2006 0:00
2/19/2006 1:12
2/19/2006 2:24
2/19/2006 3:36
2/19/2006 4:48
2/19/2006 6:00
2/19/2006 7:12
2/19/2006 8:24
2/19/2006 9:36
Date and Time
Flow
Sample

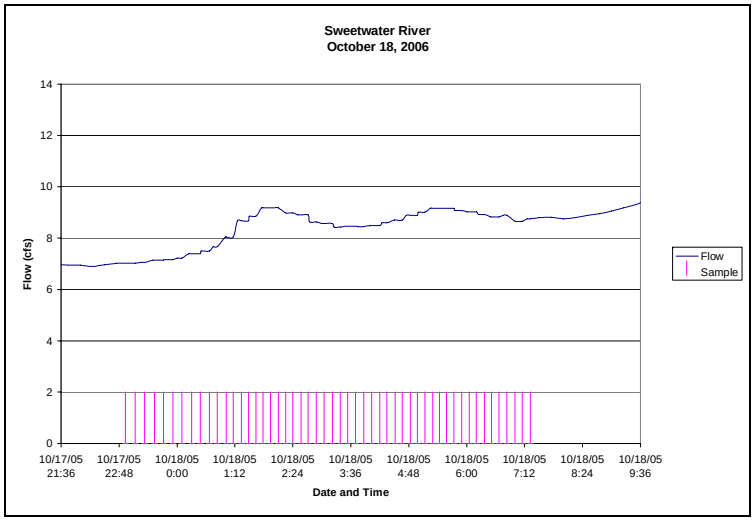
Sweetwater River
October 18, 2006
Flow (cfs)
0
2
4
6
8
10
12
14
10/17/05 21:36
10/17/05 22:48
10/18/05 0:00
10/18/05 1:12
10/18/05 2:24
10/18/05 3:36
10/18/05 4:48
10/18/05 6:00
10/18/05 7:12
10/18/05 8:24
10/18/05 9:36
Date and Time
Flow
Sample

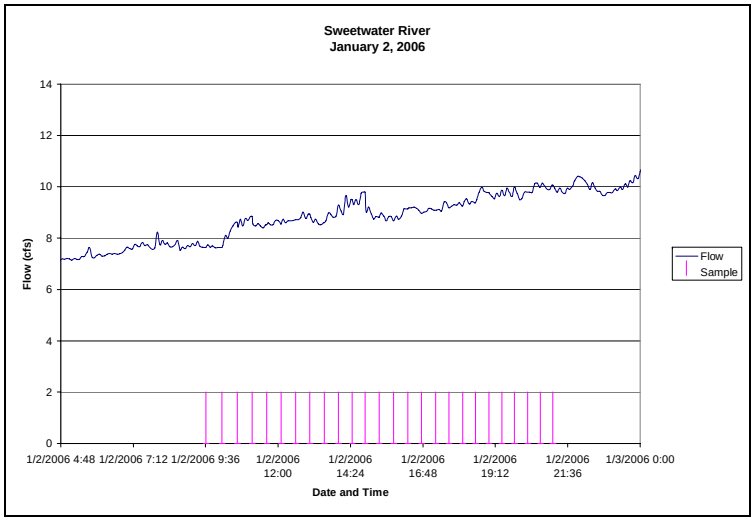
Sweetwater River
January 2, 2006
Flow (cfs)
0
2
4
6
8
10
12
14
1/2/2006 4:48
1/2/2006 7:12
1/2/2006 9:36
1/2/2006 12:00
1/2/2006 14:24
1/2/2006 16:48
1/2/2006 19:12
1/2/2006 21:36
1/3/2006 0:00
Date and Time
Flow
Sample

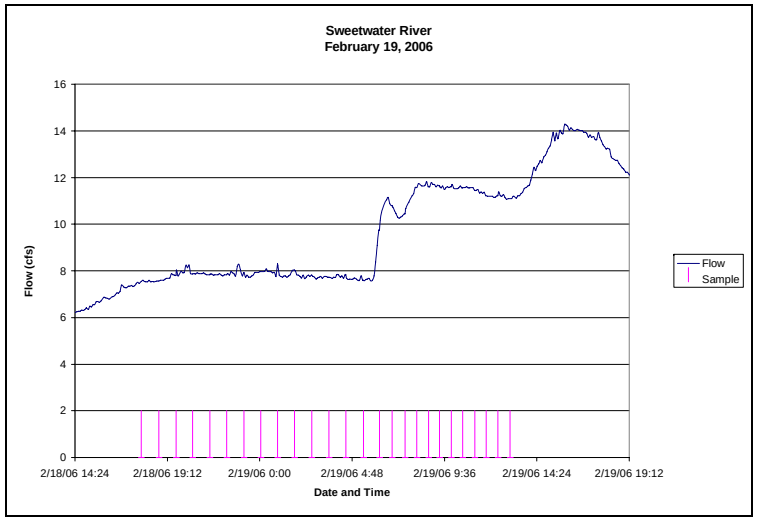
Sweetwater River
February 19, 2006
Flow (cfs)
0
2
4
6
8
10
12
14
16
2/18/06 14:24
2/18/06 19:12
2/19/06 0:00
2/19/06 4:48
2/19/06 9:36
2/19/06 14:24
2/19/06 19:12
Date and Time
Flow
Sample

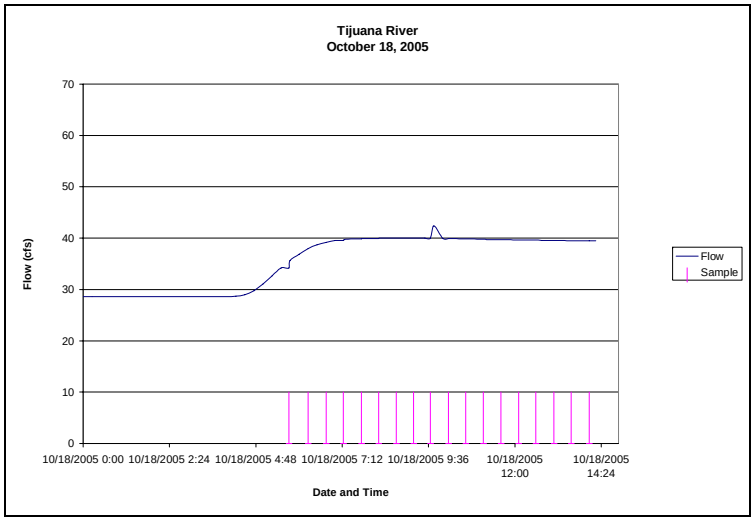
Tijuana River
October 18, 2005
Flow (cfs)
70
60
50
40
30
20
10
0
10/18/2005 0:00
10/18/2005 2:24
10/18/2005 4:48
10/18/2005 7:12
10/18/2005 9:36
10/18/2005 12:00
10/18/2005 14:24
Date and Time
Flow
Sample

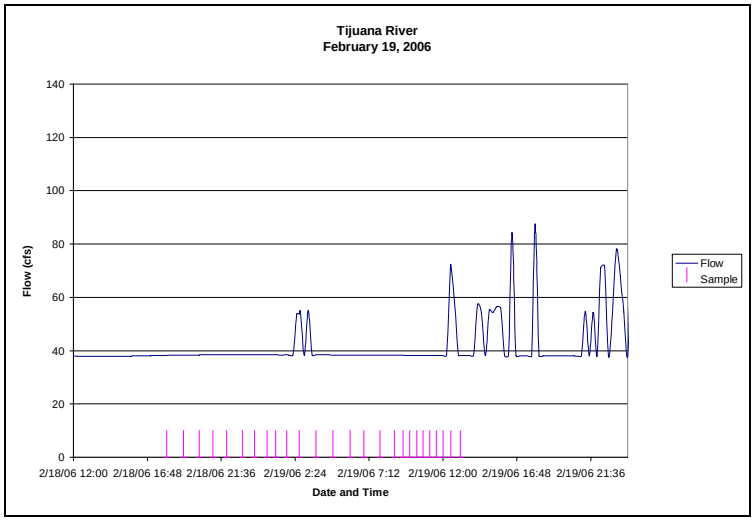
Tijuana River
February 19, 2006
Flow (cfs)
140
120
100
80
60
40
20
0
2/18/06 12:00
2/18/06 16:48
2/18/06 21:36
2/19/06 2:24
2/19/06 7:12
2/19/06 12:00
2/19/06 16:48
2/19/06 21:36
Date and Time
Flow
Sample

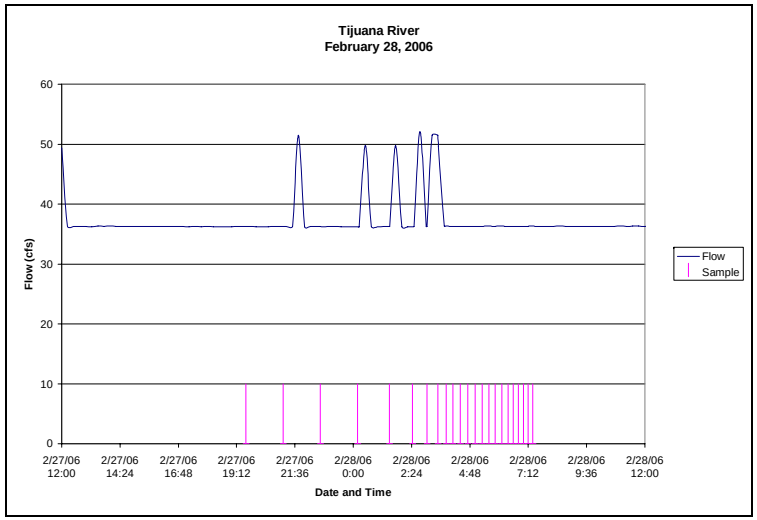
Tijuana River
February 28, 2006
Flow (cfs)
60
50
40
30
20
10
0
2/27/06 12:00
2/27/06 14:24
2/27/06 16:48
2/27/06 19:12
2/27/06 21:36
2/28/06 0:00
2/28/06 2:24
2/28/06 4:48
2/28/06 7:12
2/28/06 9:36
2/28/06 12:00
Date and Time
Flow
Sample